63rd Annual Meeting 2021-2022

2021-2022 Director's Report



New Company Announcements





Total Capital Investment: 2.5MM

Total New Jobs Projected: 30

MCPHERSON BY THE NUMBERS 2021

\$2.5M

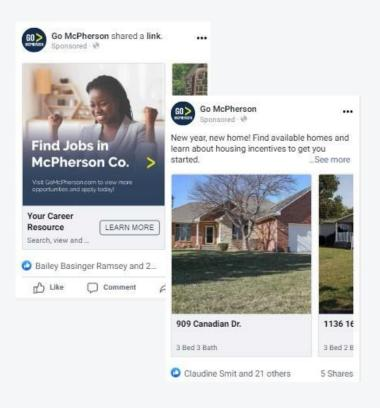
Industrial Capital Investment

30 New Jobs Projected

Site Selection Magazine's Top 69 Micropolitans in the USA-2021

Three Major Initiatives

Drive Interest in Jobs, Housing & Lifestyle



Generate & Nurture Leads Among Potential Movers

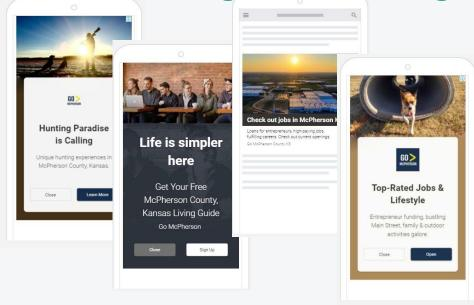


Drive Interest in Employers & Jobs

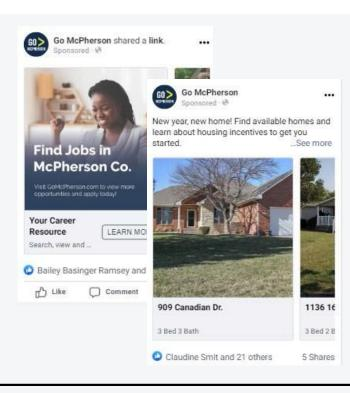


Interest-Driving Social/ Digital Advertising

Google Dynamic Ads



Facebook/ Instagram



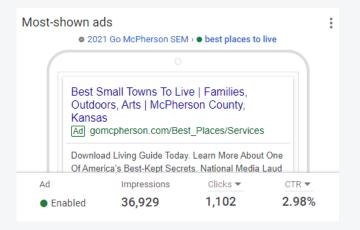
Google Paid Search

Clicks

2,118

Impressions

69,875







GO > MCPHERSON

CAREER | HOUSING | LIFESTYLE | VETERANS | NEWS | CONTACT

Sign Up For The McPherson **County Living Guide!**

Considering a new place to call home? Make sure McPherson County is on your short list! With high-paying jobs, and a refreshing quality of life, we think you'll love living here as much as we do.



In this guide you'll learn

- √ Why McPherson County is a special place to be
- √ The best places to look for jobs at many of the country's top employers
- √ How to access our housing incentives so you can get the home of your dreams - for less!
- √ The best places to eat, shop. and explore in the area

READ NOW FOR FREE

Enter your information below for instant access.

Monthly Emails



Retargeted **Ads/Social Media**





The 2021

2021 Living Guide

Living Guide

Download a guide for activities and resources in McPherson County, KS

DOWNLOAD

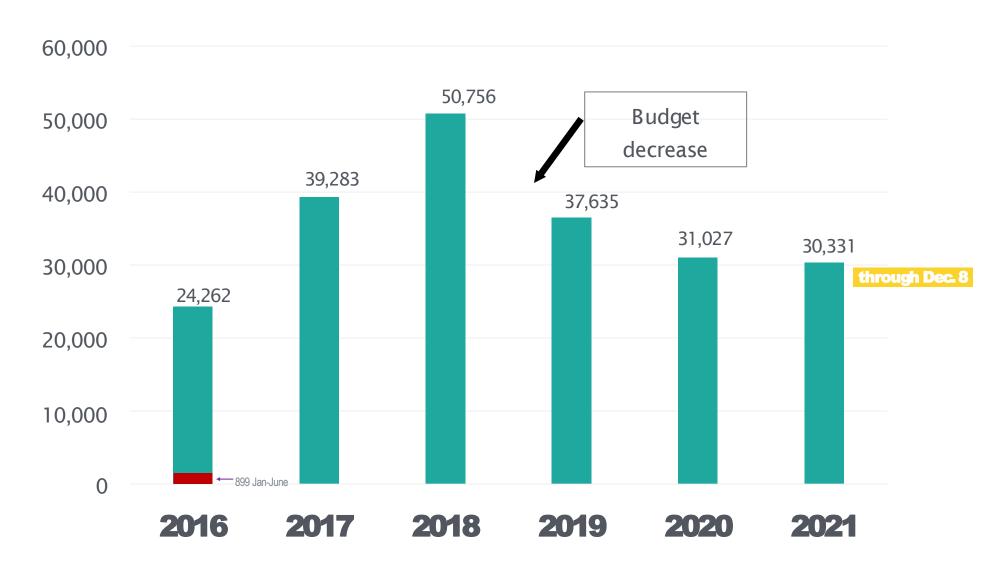
Looking for a simpler lifestyle? Consider a move to McPherson County, Kansas.

...See more

Activitie



Website Visits



Compared to 2020 YTD, we have had more users and more time spent on site per session

©CBS NEWS POLL WHAT TYPE OF COMMUNITY WOULD YOU **MOST LIKE TO LIVE IN? 45**% 28% **25**% COUNTRY CITY **SUBURBS** JULY 13-18, 2021 MOE: +/- 3.6 PTS.

©CBS NEWS POLL

WHAT TYPE OF COMMUNITY WOULD YOU MOST LIKE TO LIVE IN?

BY AGE

	CITY	SUBURBS	COUNTRY
18-34	37*	26%	38%
35-44	31*	31*	38*
45-54	19*	33*	46*
55+	16*	27*	55 [*]

JULY 13-18, 2021 | TOTAL SAMPLE MOE: +/- 3.6 PTS.

Most Americans prefer to live in a community with houses farther apart, up from prior to the pandemic

% who say they would prefer to live in a community where the houses are ...

Larger and farther apart, but schools, stores and restaurants are several miles away	53	60
Smaller and closer to each other, but schools, stores and restaurants are within walking distance	47	39
	Sept	July '21

Note: No answer responses not shown.

Source: Survey of U.S. adults conducted July 8-18, 2021.

PEW RESEARCH CENTER

<u>Business Recruitment Activities</u> Requests for Information-New Project Leads

Lead Source	RFI Submitted	Status
Commerce-11 Freeman (Great Lakes)-5 Hutchings (Texas)-1 Jack (International)-1 Ruiz(West Coast)-4	9-ProposalsSubmitted6- No Response	1- Still Active-
Organic-3 GWAP-1 TOTAL-15		
2020 Total: 31	9 Out of 15	1- Win
2019 Total: 10		

^{*} Received 12 so far in 2022 and have responded to 8

Industry Snapshot- 2021

Industry	Employment	LQ 2021 (2019)	Average Wage Per Worker
Manufacturing (31)	5,105 +2.3% over Q4-2020	3.76 (3.74)	\$69,642 +3.5%
Machinery Manufacturing (333)	867	7.61 (7.5)	\$59,570 +4.9%
Plastics and Rubber Products Manufacturing (326)	500	6.44(6.6)	\$45,361 04%
Fabricated Metal Product Manufacturing (332)	687	4.53 (4.0)	\$58,885 +3.0%
Petroleum and Coal Products Manufacturing (324)	662	58.06 (49.7)	\$136,221 +.02%
Chemical Manufacturing (325)	1,445	15.30 (18.7)	\$46,339 +1.3%
Nonmetallic Mineral Product Manufacturing (327)	437	9.97 (7.2)	\$72,008 +4.3%
Total - All Industries	16,675 +2.9% over Q4-2020	1.00	\$48,496 +1.7%

Labor Statistics-McPherson County, Kansas

	2021 Average	Q1 2022 Average	
Civilian Labor Force	17,345		17,200
Employment	16,908		16,895
Unemployment	437		305
Unemployment Rate	(2.0% in2019)(3.5% in 2020) 2.5%		1.8%

Labor Statistics- McPherson Area Labor shed -2022 Average

McPherson, Harvey, Marion, Reno, Rice, Saline and Sedgwick Counties

	2021 Average	Q1 2022 Average
Civilian Labor Force	359,507	361,404
Employment	342,227	349,470
Unemployment	17,231	11,119
Unemployment Rate	(2.6% in 2019)(6.0% in 2020) 3.3%	2.9%

Industry Matters

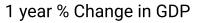
Metric	2020	2021	% Change
County Sales & Comp. Use Taxes- Calendar Year	\$3,000,104	\$3,198,433	6.7%
BPU Electric Sales (KWH Sales) Industry makes up 77% of sales	1,039,199,000 PILOT- \$1,882,369	1,055,132,000 PILOT- \$1,866,448 estimated	1.5%
*BPU Electric Hookups	115	116	

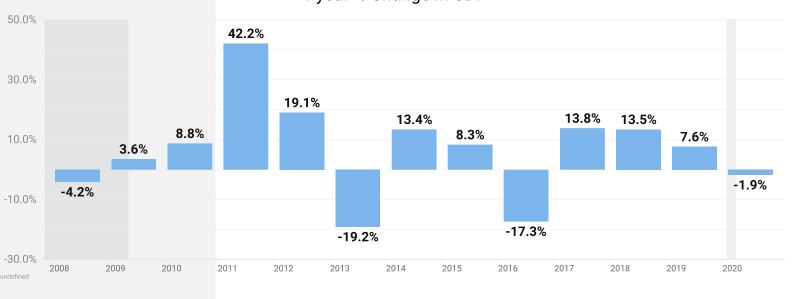
^{*}Numbers do not include transfers; they are first time new account holders

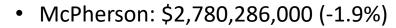
^{*}Numbers do not include landlord accounts, only first-time customer accounts

^{*}Does not include number of disconnects

Gross Domestic Product



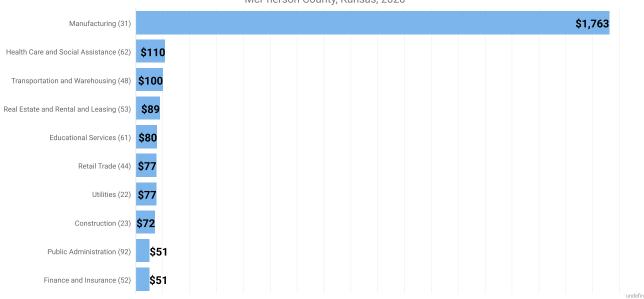


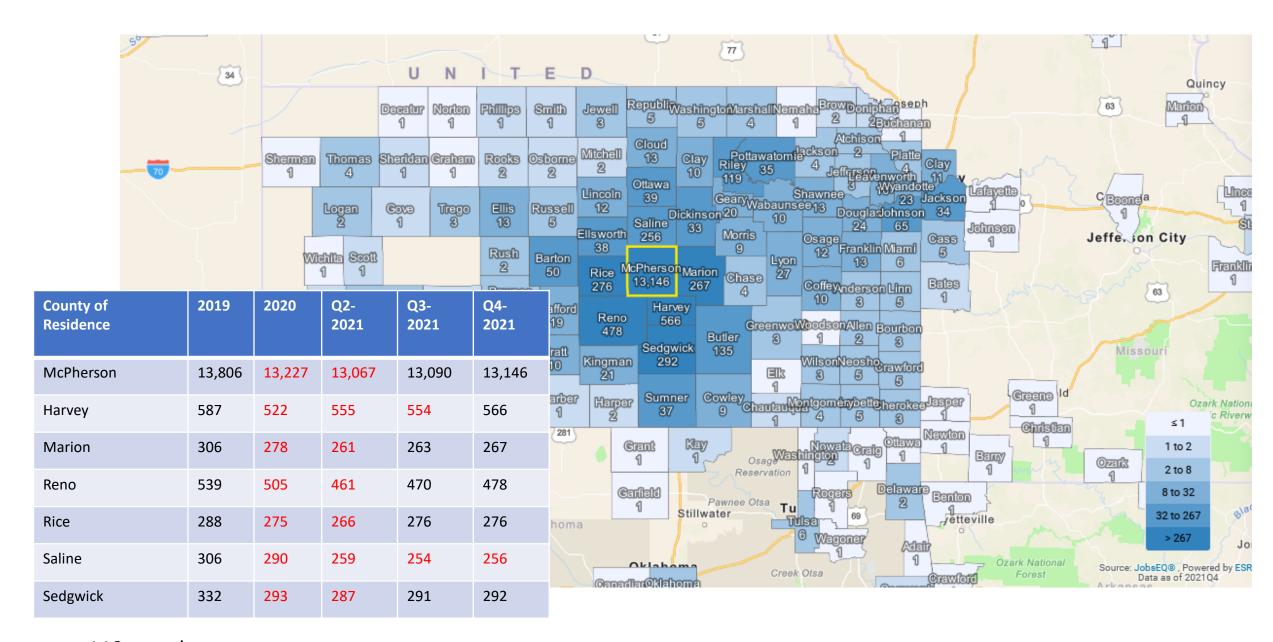


• Saline: \$2,681,078,000 (-3%)

• Reno: \$2,429,060,000 (-1.2%)



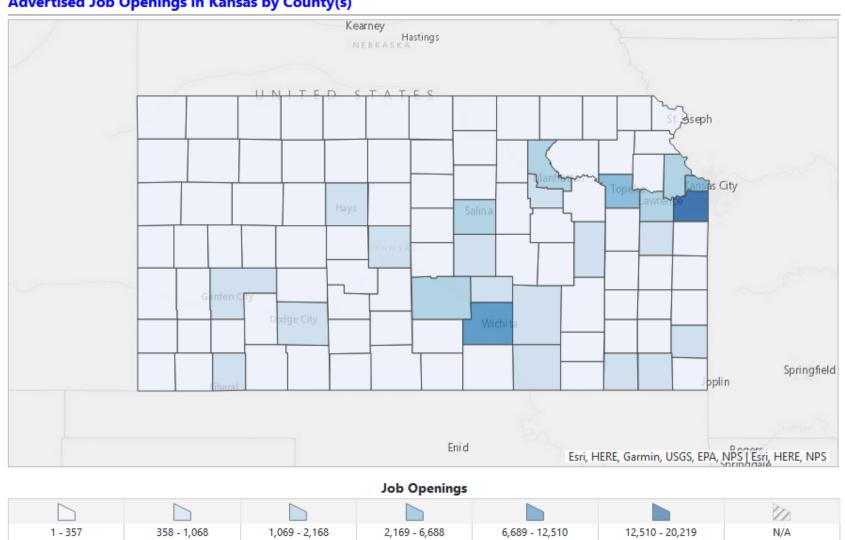




 119 people commute from Riley County

Open Job Count 744 as of May 4, 2022

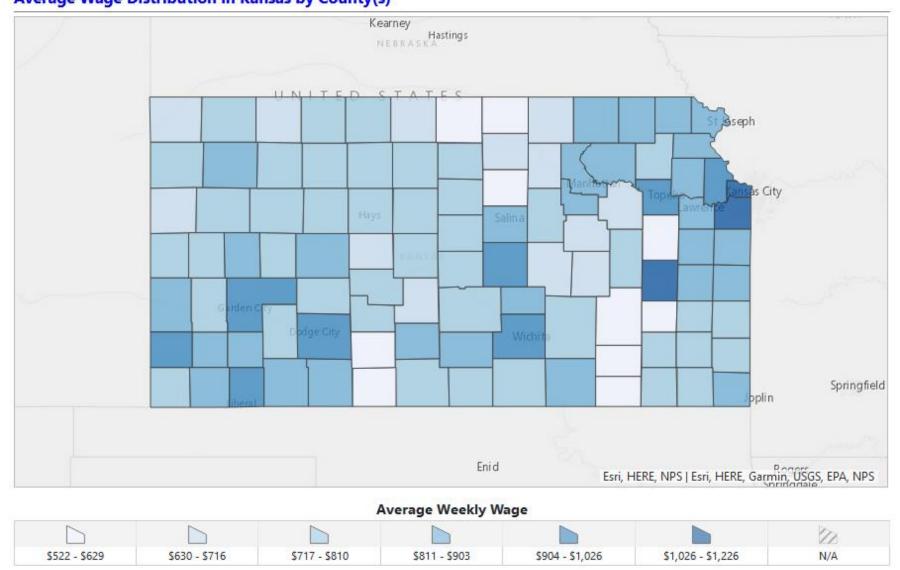
Advertised Job Openings in Kansas by County(s)



Employers By Number Of Job Openings

Employer Name	Job Opening
Pfizer Inc.	52
Viega LLC	48
McPherson Hospital, Inc	21
McPherson College	19
Pizza Hut, Inc.	19
Love's Travel Stop & Country Stores, Inc.	17
City of McPherson	15
Dillons	15
ManpowerGroup	15
Salina Regional Health Center	15

Average Wage Distribution in Kansas by County(s)



Employment Wage Statistic Distribution

Top 10 highest average weekly wages in Kansas as of Q3- 2021

*Reflects average pay before deductions. The figure includes pay for overtime, premiums, holidays, vacations, and sick leave paid directly by the employer to the employee. Bonuses, commissions and other lump sum payments are excluded.

Source: Labor Market Statistics, Quarterly Census of Employment and Wages Program

Rank	Area	Number of Employees	Average Hourly Wage†	Average Weekly Wage	Average Annual Wage†
1	JOHNSON COUNTY	348,686	\$30.65	\$1,226	\$63,752
2	COFFEY COUNTY	3,300	\$29.50	\$1,180	\$61,360
3	WYANDOTTE COUNTY	87,230	\$27.38	\$1,095	\$56,940
4	FORD COUNTY	17,040	\$25.65	\$1,026	\$53,352
5	LEAVENWORTH COUNTY	20,234	\$25.10	\$1,004	\$52,208
6	SEDGWICK COUNTY	245,339	\$24.25	\$970	\$50,440
7	SHAWNEE COUNTY	94,829	\$24.18	\$967	\$50,284
8	STANTON COUNTY	955	\$23.93	\$957	\$49,764
9	MCPHERSON COUNTY	15,030	\$23.88	\$955	\$49,660
10	FINNEY COUNTY	18,425	\$23.83	\$953	\$49,556

[†] Assumes a 40-hour week worked the year round.

Stay up-to-date by following us on our websites:

mcphersonindustry.com gomcpherson.com

Facebook & Instagram Search: GoMcPherson

-Contact:

Kasi Morales

620-245-2521

kasim@mcphersonpower.com